

# POWERFUL HIGH CEILING CYLINDER WITH 25,000 LUMEN PACKAGE

# Housing

Diameter: Ø9.4" | Height: 20.5" | Weight: 30 lbs

Housing: High Pressure Die-Cast Aluminum Optics: Metal Reflector

### **Power Input**

80W, 110W, 140W, 180W, 220W | 120-277V

### **Lumen Output**

9,720 lm (80W), 12,635 lm (110W), 16,450 lm (140W), 21,205 lm (180W), 24,870 lm (220W)

#### Dimming

Standard 0-10V: Dims to 10% DALL: Dims to 1%

CRI 85, CRI 93

# Rated Life

> 100,000 Hours (L70)

### **Finish**







# **Color Temperature**



2700K









# Optics













# Mounting









### Warrantv

5 Year limited warranty

# Listing













Not all Atria 10 are DLC qualified. For all qualified products
Please visit: www.designlights.org/qpl

# Masterfully engineered and aesthetically refined.

The Atria 10 cylinder boasts one of the highest delivered lumens packages in the market, in the market with up to 24,870 delivered lumens. The cylinder is compatible with our Archi-Color  $^{\text{TM}}$ color-changing technologies, as well as being wet location rated. Specified in convention centers, performance venues, and high ceiling spaces that need a quiet design but a lot of light.













ATRIA 10 POWERFUL HIGH CEILING CYLINDER WITH 25,000 LUMEN PACKAGE



SPECIFIC	CATION			
PROJECT NAME			DATE	
CATALOG #	:		QUANTIT	Υ
The product co	onfigurator function on	this page works only with the latest vers	sion of Chrome or Adobe Acrobat R	eader.
AS10	MODEL	ATRIA 10		
	WATTAGE	80 80W 180 180W	110 110W 220 220W	<b>140</b> 140W
	CCT/CRI	278 2700K/CRI 85 309 3000K/CRI 93 408 4000K/CRI 85	279 2700K/CRI 93 358 3500K/CRI 85	<b>308</b> 3000K/CRI 85 <b>359</b> 3500K/CRI 93
UNV	VOLTAGE	UNV 120 – 277V		
	DIMMING	STV Standard 0-10V dims to 10%	DALI DALI dims to 1%	
	BEAM ANGLE	<b>30</b> 30° <b>WD</b> ¹ Wide	<b>45</b> 45°	<b>55</b> 55°
	FINISH	BLK Black	WHT White	
	MOUNTING	ST2 Stem 2ft SAD10 Sloped Adjustable Cable 10ft	ST4 Stem 4ft YKM Yoke Mount	AD10 Adjustable Cable 10ft
	ACCESSORIES	SPD <sup>2</sup> Surge Protector	HC <sup>3</sup> Honeycomb Louver	CT <sup>4</sup> Honeycomb Louver
	RATING	OUT <sup>5</sup> Outdoor Rating	NAT <sup>6</sup> Natatorium Rating	

# C CLEAR FORM

<sup>&</sup>lt;sup>1</sup> Please factor in change in lumen output of -20% with WD

<sup>&</sup>lt;sup>2</sup> Surge protector for up to 10KV. Applicable for unstable mains or facilities using high power machineries

<sup>&</sup>lt;sup>3</sup> Please factor in change in lumen output of -30%.

<sup>&</sup>lt;sup>4</sup> CT only compatible with ST and AD mounting types

<sup>5</sup> Outdoor Rating: Coating and wiring will be changed to high UV resistant and corrosion resistant materials for long-term operation in outdoor environments

<sup>6</sup> Natatorium Rating: Coating and sealant will be changed to high corrosion resistant materials to prevent damage from long-term exposure to chlorine vapors



POWERFUL HIGH CEILING CYLINDER WITH 25,000 LUMEN PACKAGE



# **TECHNICAL DETAILS**

#### **Electrical**

- · 9,720 lm (80W)
- · 12,635 lm (110W)
- · 16,450 lm (140W)
- · 21,205 lm (180W)
- · 24,870 lm (220W)
- · Power Input: Universal (120-277V)
- · Operating Temperature: -13°F~112°F
- · Surge Protection: Built-in is 4KV

#### **LED Features**

- · Color Temperature: 2700K, 3000K, 3500K, 4000K
- · CRI 85, CRI 93
- $\cdot$  Long lasting LED luminaire tested under TM21 lumen maintenance L70 @ 100,000 Hrs
- · Lumen Maintenance > 0.90 at 60,000 hours

### **Optics**

- · Precision molded high transmittance clear PC lens
- · Beam Angle: 30°, 45°, 55°, WD

# **Advanced Dimming**

- Proprietary VX Driver™ is incorporated to all dimming options for video flicker-free lighting
- · Standard 0-10V: Dims to 10%
- · DALI: Dims to 1%

# Housing

- · Diameter: Ø9.4"
- · Height: 20.5"
- · Material: High Pressure Die-Cast Aluminum, Metal Reflector
- · Weight: 30 lbs

# Mounting

- · Stem 2ft or 4ft; 45° Swivel Canopy Included
- · Adjustable Cable 10ft
- · Sloped Adjustable Cable 10ft
- · Yoke Mount

### Warranty

· 5-year limited warranty

# Listing

- · ETL Wet Location Listed
- · CE
- · UKCA
- · FCC
- · DLC Listed
- · IP 65

### PERFORMANCE SUMMARY\*

Delivered Lumens						
CCT/WATTAGE	2700K	3000K	3500K	4000K		
80W	8,455lm	9,040lm	9,380lm	9,720lm		
110W	10,990lm	11,750lm	12,190lm	12,635lm		
140W	14,310lm	15,310lm	15,880lm	16,450lm		
180W	18,970lm	20,090lm	20,645lm	21,205lm		
220W	22,250lm	23,560lm	24,210lm	24,870lm		

*CRI 85 / Beam Angle: 30° * Tolerance ±8%	
---	--

Current Consumption							
WATTAGE / VOLT	120V	277V					
80W	0.73A	0.32A					
110W	1.01A	0.44A					
140W	1.28A	0.56A					
180W	1.65A	0.71A					
220W	2.02A	0.87A					

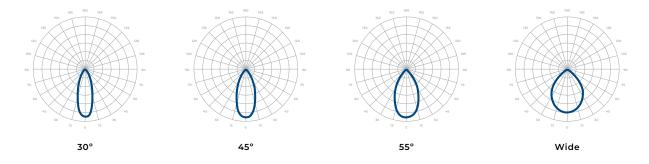


POWERFUL HIGH CEILING CYLINDER WITH 25,000 LUMEN PACKAGE

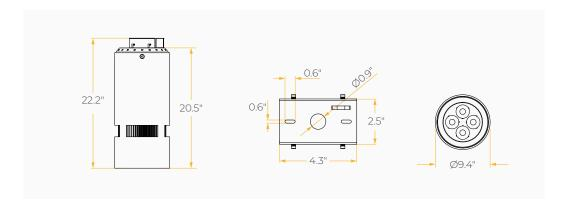


# **PHOTOMETRICS**

Below is a typical photometric representation of the Atria 10 fixture. Please download IES files to ensure exact photometric value.

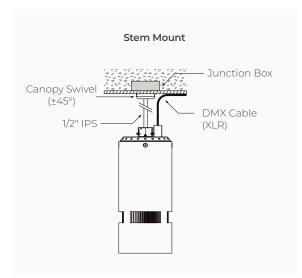


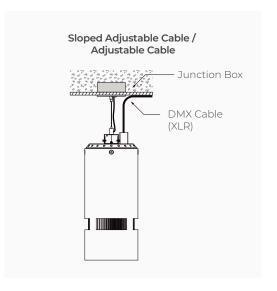
# **DIMENSIONS**



# **MOUNTING OPTIONS\***

\*Junction box not included







ATRIA 10 POWERFUL HIGH CEILING CYLINDER WITH 25,000 LUMEN PACKAGE



# MOUNTING OPTIONS\*

\*Junction box not included

