

HIGH-PERFORMANCE VERSATILE CYLINDER

Housing

Diameter: Ø8.1" | Height: 21.5" | Weight: 20 lbs

Material

Housing: High Pressure Die-Cast Aluminum

Optics: Metal Reflector

Power Input

80W, 100W, 130W, 160W | 120-277V

Lumen Output

5,940 lm (80W), 7,430 lm (100W), 9,660 lm (130W), 11,890 lm (160W)

Dimming

Superior 0-10V: Dims to 1 %

DMX: High resolution dims to 0.1% (Supports ANSI E1.20 RDM protocol)

Color Quality CRI 85	Rated Life > 100,000 Hours (L70)		
Finish	Color Temperature		
Black White	ColorFlip™ Tunable White 2700K ↔ 6500K		

Optics



Mounting



Warranty

5 Year limited warranty

Listing





Powerful color changing performance in a new smaller form factor.

The Atria 8 cylinder is a new high-performing cylinder addition to the series, that features Colorflip™ Tunable White, offering dynamic white control from 2700K <-> 6500K.

It boasts a delivered lumen package of 5,940 lm to 11,890 lm, and is available in both 0-10V, and DMX dimming controls. The Atria 8 is perfectly suited to auditoriums, convention centers, houses of worship and theatrical applications.











SPECIFIC	CATION			
PROJECT NA	AME		DATE	
CATALOG #	‡ QUANTITY			
The product cor	nfigurator function on	this page works only with the latest vers	sion of Chrome or Adobe Acrobat Reade	er.
AS8	MODEL	ATRIA 8		
	WATTAGE	80 80W 160 160W	100 100W	130 130W
TNW	CCT/CRI	TNW 2700K-6500K		
UNV	VOLTAGE	UNV 120 – 277V		
	DIMMING	SPV Superior 0-10V dims to 1%, dim to black	DMX DMX dims to 0.1% (XLR Sockets)	DMXR DMX dims to 0.1% (RJ45 Sockets)
	BEAM ANGLE	30 30° WD ¹ Wide	45 45°	55 55°
	FINISH	BLK Black	WHT White	
	RIM FINISH	STD Standard	GLR Glow Ring	
	MOUNTING	ST2 Stem 2ft SAD10 Sloped Adjustable Cable 10ft SUM Surface Mount	ST4 Stem 4ft YKM Yoke Mount	AD10 Adjustable Cable 10ft WLM² Wall Mount
	ACCESSORIES	SPD³ Surge Protector FCS Field Cut Stem Adapter Kit	HC ⁴ Honeycomb Louver	CT ⁵ Conduit Mount

C CLEAR FORM

- ¹ Please factor in change in lumen output of -20% with WD
- ² Wall Mount DMX does not include XLR/RJ45 sockets
- ³ Surge protector for up to 10KV. Applicable for unstable mains or facilities using high power machineries
- ⁴ Please factor in change in lumen output of 30%
- ⁵ CT only compatible with ST and AD mounting types





TECHNICAL DETAILS

Electrical

- · 5,940 lm (80W), 7,430 lm (100W), 9,660 lm (130W), 11,890 lm (160W)
- · Power Input: Universal (120-277V)
- · Operating Temperature: -13°F~112°F
- · Surge Protection: Built-in is 4KV
- · Power Factor Greater than 0.9
- \cdot Emergency Pack with Mounting Plate: Bodine BSL20B2UEK55C1I19

LED Features

- ColorFlip™ Tunable White 2700K ←→ 6500K
- · CRI 85
- \cdot Long lasting LED luminaire tested under TM21 lumen maintenance L70 @ 100,000 Hrs
- · Lumen Maintenance > 0.90 at 60,000 hours

Optics

- · Aluminum Reflector
- · Beam Angle: 30°, 45°, 55°, WD

Advanced Dimming

- Proprietary VX Driver™ is incorporated to all dimming options for video flicker-free lighting
- · Superior 0-10V: Dims to 1 %
- · DMX: High resolution dims to 0.1% (Supports ANSI E1.20 RDM protocol)

Housing

- · Diameter: Ø8.1"
- · Height: 21.5"
- · Material: High Pressure Aluminum, Metal Reflector
- · Weight: 20 lbs

Mounting

- · Stem 2ft or 4ft; 45° Swivel Canopy Included
- · Adjustable Cable 10ft
- · Sloped Adjustable Cable 10ft
- · Surface Mount
- Yoke Mount
- · Wall Mount

Warranty

· 5-year limited warranty

Listing

- · ETL Damp Location Listed
- · CE
- · UKCA
- · FCC

PERFORMANCE SUMMARY*

ColorFlip™	2700K	3000K	3500K	4000K	4500K	5000K	5700K	6500K
DMX CCT Signal (%)	0%	10%	25%	45%	60%	70%	85%	100%
0-10V CCT Voltage	0	1	2.5	4.5	6	7	8.5	10
80W	5,300lm	5,500lm	5,720lm	5,940lm	5,880lm	5,820lm	5,760lm	5,700lm
100W	6,620lm	6,880lm	7,150lm	7,430lm	7,350lm	7,280lm	7,200lm	7,120lm
130W	8,610lm	8,950lm	9,300lm	9,660lm	9,560lm	9,460lm	9,360lm	9,260lm
160W	10,600lm	11,010lm	11,450lm	11,890lm	11,770lm	11,640lm	11,520lm	11,400lm
CRI	85	86	87	88	88	87	86	85

^{*}Beam Anale 55° Tolerance±8%



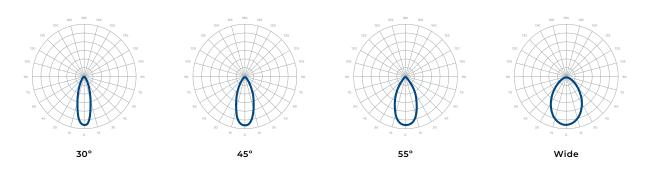


PERFORMANCE SUMMARY

Current Consumption			
WATTAGE / VOLT	120V	277V	
80W	0.73A	0.32A	
100W	0.91A	0.39A	
130W	1.2A	0.52A	
160W	1.5A	0.64A	

PHOTOMETRICS

Below is a typical photometric representation of the Atria 8 fixture. Please download IES files to ensure exact photometric value.



DMX REQUIREMENTS

The Atria 8 Tunable White fixture with DMX unit has **two channels** per fixture (1 to control intensity, 1 to control color). When placing an order, please indicate DMX address. (The DMX address will be listed on the back of the fixture). Do not connect more than 32 fixtures per DMX daisy chain.

DMX Address				
Fixture	Intensity Control (ex. X)	Color Control (ex. X+1)		
#1	1	2		
#2	3	4		
#3	5	6		

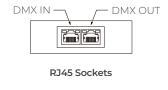




DMX REQUIREMENTS

The fixture can be connected with RJ45 or XLR sockets. DMX cables are not included; please refer to compatible DMX cabling list for more information. The final fixture on each daisy chain should be terminated by the use of a DMX terminator purchased from a 3rd party or from Meteor.

CONNECTION	RJ45 (CAT5e)	5-PIN XLR
Common	WHITE/BROWN(PIN7) & BROWN (PIN 8)	PIN 1
Signal -	ORANGE (PIN 2)	PIN 2
Signal +	WHITE/ORANGE (PIN 1)	PIN 3
Spare	-	PIN 4
Spare	-	PIN 5





XLR Sockets

COMPATIBLE DMX CABLING LIST

DMX uses a cable consisting of two twisted pairs plus a shield to carry data. The cable must be specifically impedance matched for the digital DMX signal, meaning that microphone cable or other non-rated cable must not be used to carry DMX. Network cable (Cat5, 5e or 6 cable) may be used to carry DMX in an installation; however special consideration must be given to shielding and termination. Under no circumstances should solid core cable like Cat5 be terminated into a screw down connector.

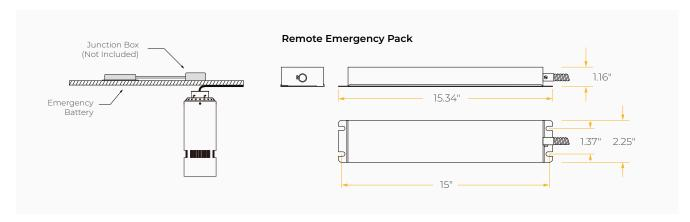
Meteor recommends the use of Belden 9729 for DMX installation. Belden 9729 is a two pair cable, which allows for a spare pair for 'out and back' type terminations if needed.

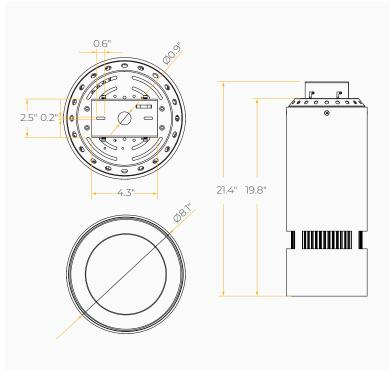


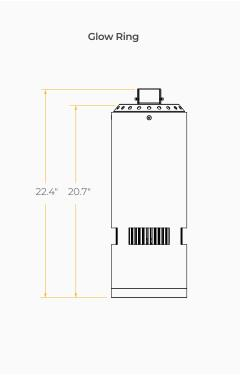
ATRIA 8 HIGH-PERFORMANCE VERSATILE CYLINDER

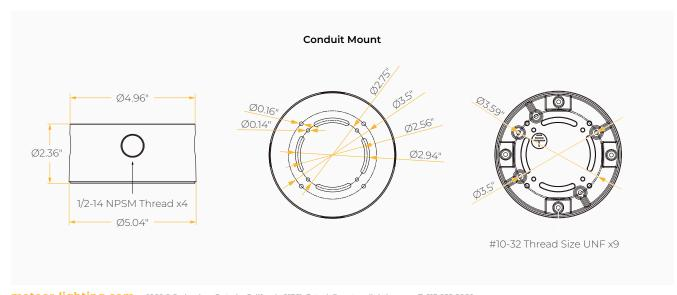


DIMENSIONS











ATRIA 8 HIGH-PERFORMANCE VERSATILE CYLINDER



MOUNTING OPTIONS*

*Junction box not included

