### HIGH PERFORMING FLOODLIGHT LUMINAIRE

#### Housing

Diameter : 7.87" x 17.68" x 11.68" | Weight : 24.25 lbs

#### Material

Housing: High Pressure Die-Cast Aluminum, Tempered Glass Lens: PC Lens

#### Power Input

220W, 280W, 440W, 560W | 120-277V, 347-480V

#### Lumen Output

29,700 lm (220W), 36,400 lm (280W), 53,000 lm (440W), 68,340 lm (560W)

#### Dimming

Standard 1-10V: Dims to 10% DALI: Dims to 10%

<b>Color Quality</b> CRI 75, CRI 85		<b>Rated Life</b> > 100,000 Hours (L70)			
Finish		Color T	emperatur	e	
Black	White	3000К	4000K	5000K	
Optics					 





#### Mounting



#### EPA

0.692 ft<sup>2</sup> (60W/100W) 0.719 ft<sup>2</sup> (150W/200W) 0.96 ft<sup>2</sup> (60W/100W Glare Shield Visor) 0.999 ft<sup>2</sup> (150W/200W Glare Shield Visor)

#### Warranty

5 Year limited warranty

#### Listing








### Unrivaled Performance and Versatility

The Bolt series are award-winning floodlights available in a single or dual module configuration that feature cutting-edge LED technology, a lumen package range of 29,700 lm to 68,340 lm, and IP65 wet location listing.

SPECIFICATION SHEET

OUTDOOR

Hidden under the hood of this sleek and rugged form, is a new light engine that offers static white, tunable white, and W + RGB dynamic color changing possibilities.



# **METEP**

### meteor-lighting.com



BOLT HIGH PERFORMING FLOODLIGHT LUMINAIRE



#### **SPECIFICATION**

PROJECT NAME	DATE
CATALOG #	QUANTITY

The product configurator function on this page works only with the latest version of Chrome or Adobe Acrobat Reader.

BLT	MODEL	BOLT SERIES		
	WATTAGE	<b>220</b> 220W <b>560</b> 560W	<b>280</b> 280W	<b>440</b> 440W
	CCT/CRI	308 3000K/CRI 85	408 4000K/CRI 85	507 5000K/CRI 75
	VOLTAGE	<b>UNV</b> 120-277V	<b>HVT</b> 347 – 480V	
	DIMMING	Standard 1-10V dims to 10%	DALI DALI dims to 10%	
	BEAM ANGLE	<b>30</b> 30°	<b>60</b> 60°	WD' Wide
	FINISH	BLK Black	WHT White	
	MOUNTING	BRK Bracket DS2 <sup>2</sup> Downlight Stem 2 ft UDS4 <sup>2</sup> Up/Down Stem 4 ft	US2 <sup>2</sup> Uplight Stem 2 ft DS4 <sup>2</sup> Downlight Stem 4 ft	<b>US4</b> <sup>2</sup> Uplight Stem 4 ft <b>UDS2</b> <sup>2</sup> Up/Down Stem 2 ft
	ACCESSORIES	WG <sup>3</sup> Wire Guard (IK10 Rating) DF <sup>6</sup> Diffuser	GSB <sup>4</sup> Glare Shield Baffle SLP <sup>7</sup> Slipfitter (Black only)	GSV⁵ Clare Shield Visor
	RATING	OUT <sup>®</sup> Outdoor Rating	NAT <sup>9</sup> Natatorium Rating	

() CLEAR FORM

<sup>1</sup> Please factor in change in lumen output with diffuser -20% with WD

<sup>2</sup> Only compatible with 440W and 560W

<sup>3</sup> Please factor in change in lumen output of -14%

<sup>4</sup> Please factor in change in lumen output of -25%

<sup>5</sup> Please factor in change in lumen output of -15%

<sup>6</sup> Please factor in change in lumen output with Diffuser (-20% with WD; -12% with other degrees)

<sup>7</sup> Slipfitter is only compatible with BRK

<sup>8</sup> Outdoor Rating: Coating and wiring will be changed to high UV resistant and corrosion resistant materials for long term operation in outdoor environments

<sup>9</sup> Natatorium rating: Coating and sealant will be changed to high corrosion resistant materials to prevent damage from long term exposure to chlorine vapors

BOLT HIGH PERFORMING FLOODLIGHT LUMINAIRE

#### **TECHNICAL DETAILS**

#### Electrical

- 29,700 lm (220W)
- 36,400 lm (280W)
- 53,000 lm (440W)
- 68,340 lm (560W)
- Power Input: Universal (120-277V); HVT (347-480V)
- $\cdot$  Operating Temperature: -40°F~104°F
- Surge Protection: Built-in is 10KV

#### LED Features

- · Color Temperature: 3000K, 4000K, 5000K
- · CRI 75, CRI 85
- Long lasting LED luminaire tested under TM21 lumen maintenance L70 @ 100,000 Hrs

#### Optics

- Precision molded high transmittance clear PC lens
- Beam Angle: 30°, 60°, WD

#### Advanced Dimming

- Proprietary VX Driver™ is incorporated to all dimming options for video flicker-free lighting
- Standard 1-10V: Dims to 10%
- DALI: Dims to 10%

#### EPA

- 60W/100W: 0.692 ft<sup>2</sup>
- 150W/200W: 0.719 ft<sup>2</sup>
- 60W/100W (Glare Shield Visor): 0.96 ft<sup>2</sup>
- 150W/200W (Glare Shield Visor): 0.999 ft<sup>2</sup>

#### **PERFORMANCE SUMMARY\***

Delivered Lumens			
CCT/WATTAGE	3000K	4000K	5000K
220W	25,2451m	26,730lm	29,700lm
280W	30,940lm	32,7601m	36,400lm
440W	45,050lm	47,700lm	53,000lm
560W	58,090lm	61,500lm	68,340lm

\*Beam Angle: 60° \* Tolerance ±8%

#### Housing

- Diameter:
  220W/280W: 7.87" x 17.68" x 11.68"
  440W/560W: 11.68" x 19.35" x 16.5"
- Material: High Pressure Die-Cast Aluminum, Tempered Glass
- Weight:
- 220W/280W: 24.25 lbs 440W/560W: 48.5 lbs

#### Mounting

- Bracket
- Uplight Stem 2 ft / 4 ft
- Downlight Stem 2 ft / 4 ft
- Up/Down Stem 2 ft / 4 ft

#### Warranty

• 5-year limited warranty

#### Listing

- ETL Wet Location Listed
- CE
- · UKCA
- FCC
- IP 65
- IK10

Current Consumption			
WATTAGE / VOLT	120V	277V	
220W	2.02A	0.87A	
280W	2.57A	1.11A	
440W	4.03A	1.75A	
560W	5.13A	2.22A	

## **METEPR**

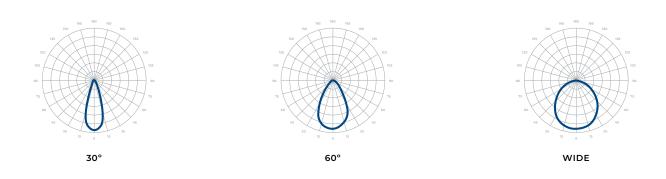


HIGH PERFORMING FLOODLIGHT LUMINAIRE



#### PHOTOMETRICS

Below is a typical photometric representation of the Bolt fixture. Please download IES files to ensure exact photometric value.



#### DIMENSIONS 220W/280W

10.6" 3.9" 0 0.4" Ø7.87, 81 00 7.87" 3.23' 17.68" Ô • đ 11.68" . Ø

meteor-lighting.com 1860 S Carlos Ave, Ontario, California 91761 E: tech@meteor-lighting.com T: 213-255-2060 Meteor Lighting reserves the right to make changes to this product for design and development improvements at any time without prior notice, and such modification shall be effective immediately. ©Meteor Illumination Technologies, Inc.

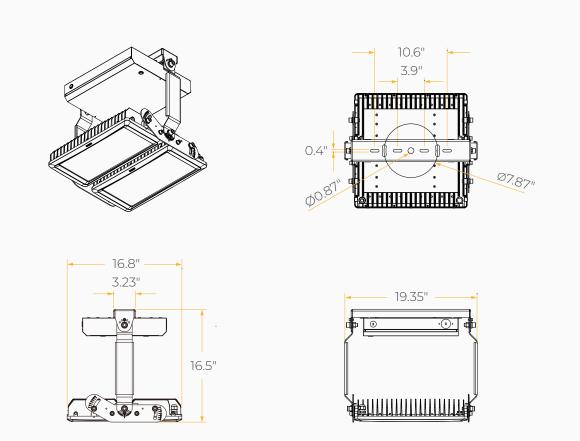


HIGH PERFORMING FLOODLIGHT LUMINAIRE

### **METE**<sup>O</sup>R

#### DIMENSIONS

440W/560W



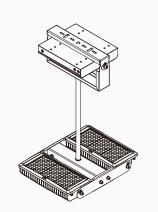


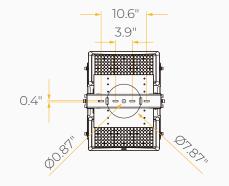
HIGH PERFORMING FLOODLIGHT LUMINAIRE

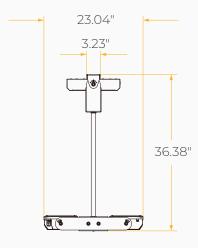
### **METEOR**

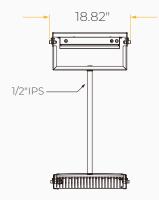
#### DIMENSIONS

Uplight Only & Downlight Only Stem - 2 ft / 4 ft









meteor-lighting.com 1860 S Carlos Ave, Ontario, California 91761 E: tech@meteor-lighting.com T: 213-255-2060 Meteor Lighting reserves the right to make changes to this product for design and development improvements at any time without prior notice, and such modification shall be effective immediately. ©Meteor Illumination Technologies, Inc.

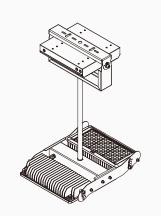


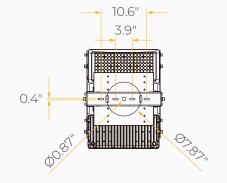
HIGH PERFORMING FLOODLIGHT LUMINAIRE

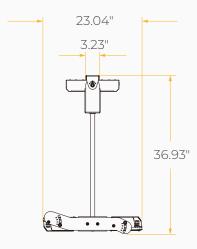
### **METE**<sup>O</sup>R

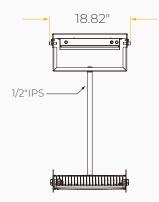
#### DIMENSIONS

Up/Down Stem - 2 ft / 4 ft









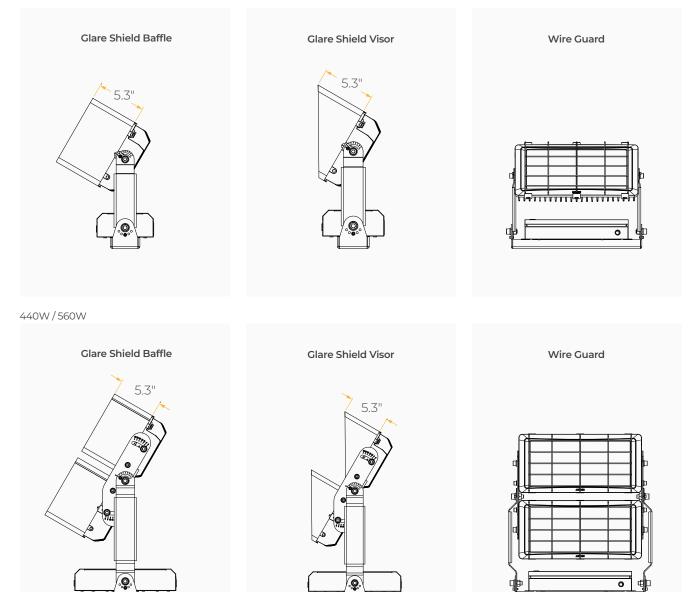
meteor-lighting.com 1860 S Carlos Ave, Ontario, California 91761 E: tech@meteor-lighting.com T: 213-255-2060 Meteor Lighting reserves the right to make changes to this product for design and development improvements at any time without prior notice, and such modification shall be effective immediately. ©Meteor Illumination Technologies, Inc.

BOLT HIGH PERFORMING FLOODLIGHT LUMINAIRE

### **METE Q R**

#### ACCESSORIES

220W/280W

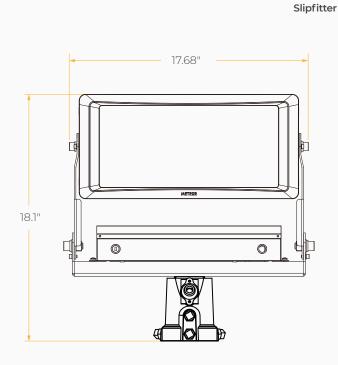


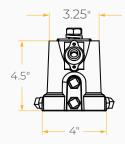


HIGH PERFORMING FLOODLIGHT LUMINAIRE

### **METE**<sup>O</sup>R

#### ACCESSORIES





Tenon slipfitter fits 2.375" to 2.875" OD tenon.

