HIGH PERFORMING FLOODLIGHT LUMINAIRE

Housing

Diameter : 7.87" x 17.68" x 11.68" | Weight : 24.25 lbs

Material

Housing: High Pressure Die-Cast Aluminum, Tempered Glass Lens: PC Lens

Power Input

260W | 120-277V

Lumen Output

25,800 lm-31,410 lm

Dimming

Superior 0-10V: Dims to 1%

DMX: high resolution dims to 0.1% (Supports ANSI E1.20 RDM protocol)

Color Quality	Rated Life
CRI 85	> 100,000 Hours (L70)

Finish

Black White

Color Temperature



ColorFlip™ Tunable White

Optics





Mounting



Bracket

Warranty

5 Year limited warranty

Listing






Unrivaled Performance and Versatility

SPECIFICATION SHEET TUNABLE WHITE

The Bolt series are award-winning floodlights available in a single or dual module configuration that feature cutting-edge LED technology, a lumen package range of 25,800 lm to 31,410 lm.

Hidden under the hood of this sleek and rugged form, is a new light engine that offers static white, tunable white, and W + RGB dynamic color changing possibilities.





meteor-lighting.com

SPECIFICATION SHEET / TUNABLE WHITE

BOLT

HIGH PERFORMING FLOODLIGHT LUMINAIRE



SPECIFICATION

PROJECT NAME	DATE
CATALOG #	QUANTITY

The product configurator function on this page works only with the latest version of Chrome or Adobe Acrobat Reader.

BLT	MODEL	BOLT SERIES		
260	WATTAGE	260 260W		
TNW	CCT/CRI	TNW 3000K-5000K		
UNV	VOLTAGE	UNV 120-277V		
	DIMMING	SPV Superior 0-10V dims to 1%	DMX DMX dims to 0.1% (XLR Sockets)	DMXR DMX dims to 0.1% (RJ45 Sockets)
	BEAM ANGLE	30 30°	60 60°	WD1 Wide
	FINISH	BLK Black	WHT White	
BRK	MOUNTING	BRK Bracket		
	ACCESSORIES	WG ² Wire Guard (IK10 Rating) DF ⁵ Diffuser	GSB³ Glare Shield Baffle	GSV ⁴ Glare Shield Visor

C CLEAR FORM

¹ Please factor in change in lumen output with WD -20%

 $^{\rm 2}$ Please factor in change in lumen output with WG -14%

³ Please factor in change in lumen output with GSB -25%

⁴ Please factor in change in lumen output with GSV -15%

⁵ Please factor in change in lumen output with DF (-20% with WD; -12% with other degrees)

SPECIFICATION SHEET / TUNABLE WHITE

BOLT HIGH PERFORMING FLOODLIGHT LUMINAIRE

TECHNICAL DETAILS

Electrical

- 25,800 lm-31,410 lm
- Power Input: Universal (120-277V)
- Operating Temperature: -40°F~104°F
- Surge Protection: Built-in is 4KV

LED Features

- ColorFlip[™] Tunable White 3000K ↔ 5000K
- CRI 85
- Long lasting LED luminaire tested under TM21 lumen maintenance L70 @ 100,000 Hrs

Optics

- $\cdot\,$ Precision molded high transmittance clear PC lens
- Beam Angle: 30°, 60°, WD

Advanced Dimming

- Proprietary VX Driver™ is incorporated to all dimming options for video flicker-free lighting
- Superior 0-10V: dims to 1%
- DMX: High resolution dims to 0.1% (Supports ANSI E1.20 RDM protocol)

PERFORMANCE SUMMARY*

Housing

- Diameter: 7.87" x 17.68"x 11.68"
- Material: High Pressure Die-Cast Aluminum, Tempered Glass
- Weight: 24.25 lbs

Mounting

• Bracket

Warranty

• 5-year limited warranty

Listing

- ETL Damp Location Listed
- CE
- · UKCA
- FCC
- IK10

ColorFlip™	3000K	3500K	4000K	4500K	5000K
DMX CCT Signal (%)	0%	25%	45%	60%	100%
0-10V CCT Voltage	0	2.5	4.5	6	10
260W	25,800lm	28,3651m	31,410lm	30,905lm	30,400lm
CRI	85	83	82	80	75

*Beam Angle: 60° * Tolerance ±8%

Current Consumption			
WATTAGE / VOLT	120V	277V	
220W	2.39A	1.18A	

METEPR

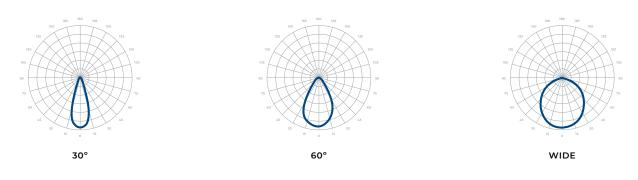
BOLT

HIGH PERFORMING FLOODLIGHT LUMINAIRE



PHOTOMETRICS

Below is a typical photometric representation of the Bolt fixture. Please download IES files to ensure exact photometric value.



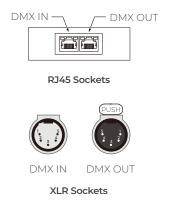
DMX REQUIREMENTS

The Bolt Tunable White fixture with DMX unit has **two channels** per fixture (1 to control intensity, 1 to control color). When placing an order, please indicate DMX address. (The DMX address will be listed on the back of the fixture). Do not connect more than 32 fixtures per DMX daisy chain.

DMX Address				
Fixture	Intensity Control (ex. X)	Color Control (ex. X+1)		
#1	1	2		
#2	3	4		
#3	5	6		

The fixture can be connected with RJ45 or XLR sockets. DMX cables **are not** included; please refer to compatible DMX cabling list for more information. The final fixture on each daisy chain should be terminated by the use of a DMX terminator purchased from a 3rd party or from Meteor.

CONNECTION	RJ45 (CAT5e)	5-PIN XLR
Common	WHITE/BROWN(PIN7) & BROWN (PIN 8)	PIN 1
Signal -	ORANGE (PIN 2)	PIN 2
Signal +	WHITE/ORANGE (PIN 1)	PIN 3
Spare	-	PIN 4
Spare	-	PIN 5



COMPATIBLE DMX CABLING LIST

DMX uses a cable consisting of two twisted pairs plus a shield to carry data. The cable must be specifically impedance matched for the digital DMX signal, meaning that microphone cable or other non-rated cable **must not be used to carry DMX**. Network cable (Cat5, 5e or 6 cable) may be used to carry DMX in an installation; however special consideration must be given to shielding and termination. Under no circumstances should solid core cable like Cat5 be terminated into a screw down connector.

Meteor recommends the use of Belden 9729 or Belden 9841 for DMX installation. Belden 9729/9841 is a two pair cable, which allows for a spare pair for 'out and back' type terminations if needed.

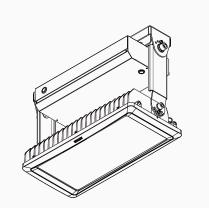
meteor-lighting.com 1860 S Carlos Ave, Ontario, California 91761 E: tech@meteor-lighting.com T: 213-255-2060 Meteor Lighting reserves the right to make changes to this product for design and development improvements at any time without prior notice, and such modification shall be effective immediately. @Meteor Illumination Technologies. Inc. **SPECIFICATION SHEET / TUNABLE WHITE**

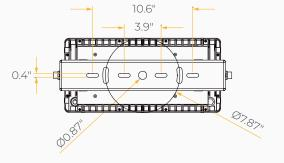


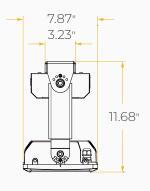
HIGH PERFORMING FLOODLIGHT LUMINAIRE

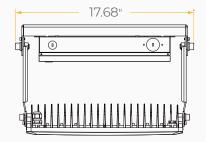


DIMENSIONS









ACCESSORIES

