

ELEGANT 4 INCH UP AND DOWN LUMINAIRE

Housing

Diameter: Ø4.8" | Height: 15.1" | Weight: 8.5 lbs

Material

Housing: Extruded Aluminum Lens: Clear polycarbonate

Power Input

Downlight: 15W, 25W | 120-277V Uplight: 15W, 25W | 120-277V

Lumen Output

Downlight: 1,650 lm (15W), 2,150 lm (25W) Uplight: 1,650 lm (15W) (RGB), 2,150 lm (25W)

Dimming

Superior 0-10V: Dims to 1% DMX: High resolution dims to 0.1% (RJ45 only) (Supports ANSI E1.20 RDM protocol)

Color Quality CRI 85+ UGR ≤ 19	Rated Life > 100,000 Hours (L70)	
Finish	Color Temperature	
	ColorFlip™ Tunable White 2700K ←→ 6500K	

Optics

Black





White

60°

Wide

Mounting





Power Line

Power Line Remote Power

Warranty

5 Year limited warranty

Listing



Revolutionary Mounting System

Perfect for highlighting beautiful ceiling spaces, the embedded Powerline™ System offers a highly aesthetic fixture, with a less than 1-inch canopy option for that truly quiet ceiling design.

Available in a range of dimming capabilities including DMX, this added technology does not compromise the look and feel of the luminaire and is done through a hidden signal wire that can also offer separate uplight and downlight dimming controls.







SPECIFICATION SHEET / TUNABLE WHITE



DUO 4 ELEGANT 4 INCH UP AND DOWN LUMINAIRE



SPECIFIC	AIION			
PROJECT NA	AME			DATE
CATALOG #				QUANTITY
The second second				
DUO4	MODEL	n this page works only with the latest version	on of Cnrome or Adol	pe Acropat Reader.
	WATTAGE	30 Downlight: 15W Uplight: 15W	50 Downlight: 25 Uplight: 25W	W
TNW	CCT/CRI	TNW 2700K – 6500K		
UNV	VOLTAGE	UNV 120 – 277V		
	DIMMING	With Signal Wire SPVS Superior 0-10V dims to 1% Single (Up/Down Together)	DMXRS¹ DMX dir (Up/Dov	ms to 0.1% Single wn Together)
BEAM ANGLE		Downlight 60 60°	WD² Wide	
	BLAMANGLE	Uplight 60 60°	WD² Wide	
	FINISH	BLK Black	WHT White	
	MOUNTING	PL2 (2 / 4 / 6 / 8 / 10) Power Line Mount (2, 4, 6, 8, and 10 ft.)	PL2RM (2 / 4 / 6 Power Line Mount Power (2, 4, 6, 8, and	t with Remote

C CLEAR FORM

Option only applies to RJ45 Sockets

² Please factor in change in lumen output with WD -20%

SPECIFICATION SHEET / TUNABLE WHITE



DUO 4 ELEGANT 4 INCH UP AND DOWN LUMINAIRE FLEGANT 4 INCH



TECHNICAL DETAILS

Electrical

- · Downlight: 1,650 lm (15W), 2,150 lm (25W)
- · Uplight: 1,650 lm (15W) (RGB), 2,150 lm (25W)
- · Power Input: Universal (120-277V)
- · Operating Temperature: -13°F~104°F
- · Surge Protection: Built-in is 2.5KV
- · Power Factor Greater than 0.9

LED Features

- ColorFlip™ Tunable White 2700K ↔ 6500K
- · CRI 85+
- UGR ≤ 19
- \cdot Long lasting LED luminaire tested under TM21 lumen maintenance L70 @ 100,000 Hrs

Optics

- · Precision molded high transmittance clear lenses
- · Beam Angle Down: 60°, WD
- · Beam Angle Up: 60°, WD

Advanced Dimming

 Proprietary VX Driver™ is incorporated to all dimming options for video flicker-free lighting

With Signal Wire

- Superior 0-10V: dims to 1%
- · DMX: high resolution dims to 0.1% (RJ45 only) (Supports ANSI E1.20 RDM protocol)

Note: ONLY Single Dimming (Controls Up/Down Together)

Housing

- · Diameter: Ø4.8"
- · Height: 15.1"
- · Material: Extruded Aluminum
- · Weight: 8.5 lbs
- · Canopy Height: 2.95"

Mounting

- · Power Line Mount 2ft, 4ft, 6ft, 8ft, 10ft with High Lumen Power Suspension (Canopy Height: 2.95")
- · Power Line Mount 2ft, 4ft, 6ft, 8ft, 10ft with High Lumen Power Suspension and Remote Power (Canopy Height: 0.84")

Warranty

· 5-year limited warranty

Listing

· ETL Damp Location Listed

PERFORMANCE SUMMARY*

ColorFlip™	2700K	3000K	3500K	4000K	4500K	5000K	5700K	6500K
DMX CCT SIGNAL (%)	0%	10%	25%	45%	60%	70%	85%	100%
0-10V CCT VOLTAGE	0	1	2.5	4.5	6	7	8.5	10
30W UP (15W)	1,490lm	1,530lm	1,570lm	1,610lm	1,645lm	1,650lm	1,650lm	1,650lm
30W DOWN (15W)	1,490lm	1,530lm	1,570lm	1,610lm	1,645lm	1,650lm	1,650lm	1,650lm
50W UP (25W)	1,930lm	1,985lm	2,040lm	2,095lm	2,150lm	2,145lm	2,135lm	2,130lm
50W DOWN (25W)	1,930lm	1,985lm	2,040lm	2,095lm	2,150lm	2,145lm	2,135lm	2,130lm
CRI	85	86	87	88	89	88	87	86

^{*}Lumen Multiplier 40° 60° baseline 0.82



DUO 4 ELEGANT 4 INCH UP AND DOWN LUMINAIRE

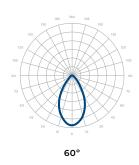


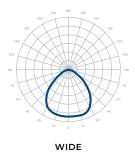
PERFORMANCE SUMMARY

Current Consumption				
WATTAGE / VOLT	120V	277V		
30W	0.28A	0.12A		
50W	0.46A	0.20A		

PHOTOMETRICS

Below is a typical photometric representation of the Duo 4 fixture. Please download IES files to ensure exact photometric value.





DMX REQUIREMENTS

The Duo 4 Tunable White fixture with DMX unit has **two channels** per fixture (1 to control intensity, 1 to control color). When placing an order, please indicate DMX address. (The DMX address will be listed on the back of the fixture). Do not connect more than 32 fixtures per DMX daisy chain.

DMX Address				
Fixture	Intensity Control (ex. X)	Color Control (ex. X+1)		
#1	1	2		
#2	3	4		
#3	5	6		



ELEGANT 4 INCH UP AND DOWN LUMINAIRE



DMX REQUIREMENTS

The fixture can be connected with RJ45 sockets. DMX cables **are not** included; please refer to compatible DMX cabling list for more information. The final fixture on each daisy chain should be terminated by the use of a DMX terminator purchased from a 3rd party or from Meteor.

CONNECTION	RJ45 (CAT5e)
Common	WHITE/BROWN(PIN7) & BROWN (PIN 8)
Signal -	ORANGE (PIN 2)
Signal +	WHITE/ORANGE (PIN 1)
Spare	-
Spare	-

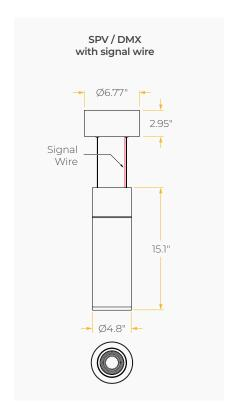


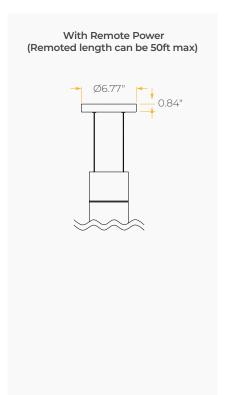
COMPATIBLE DMX CABLING LIST

DMX uses a cable consisting of two twisted pairs plus a shield to carry data. The cable must be specifically impedance matched for the digital DMX signal, meaning that microphone cable or other non-rated cable **must not be used to carry DMX**. Network cable (Cat5, 5e or 6 cable) may be used to carry DMX in an installation; however special consideration must be given to shielding and termination. Under no circumstances should solid core cable like Cat5 be terminated into a screw down connector.

Meteor recommends the use of Belden 9729 or Belden 9841 for DMX installation. Belden 9729/9841 is a two pair cable, which allows for a spare pair for 'out and back' type terminations if needed.

DIMENSIONS





SPECIFICATION SHEET / TUNABLE WHITE



DUO 4 ELEGANT 4 INCH UP AND DOWN LUMINAIRE



MOUNTING OPTIONS*

*Juntion Box not included

