REV 8 PRIME

QUIET CEILING DESIGN HIGH LUMEN RECESSED DOWNLIGHT

Housing

Aperture: Ø8.1" | Oversize Trim: 8.46" | Ceiling Cutout: 8.25"

Maximum Ceiling Thickness: 1.5" | Height: 8.6" | Weight: 17.63 / 18.82 lbs

Material

Housing: Forged Aluminum Heatsink Reflector: Flow Forming Aluminum

Power Input

185W, 225W | 120V, 277V

Lumen Output

16,500 lm (185W), 20,100 lm (225W)

Dimmina

Superior 0-10V: dims to 1%, dims to dark DMX: High resolution dims to 0.1%

Color Quality

CRI 85+

Rated Life

> 100,000 Hours (L70)

Finish







Color Temperature



ColorFlip™ Warm Dim 1900K ↔ 3000K

Optics







Warranty

5 Year limited warranty

Listing







Precision Engineered For High Performance.


8-inch aperture high lumen recessed downlight utilizing Meteor Lighting's proprietary ColorFlip™ Warm Dim solution, that results in superior efficacy and heat management.

This product is compatible with all existing 0-10V and DMX control systems. Bringing ambient lighting to your spaces.











SPECIFICATION SHEET / RETROFIT - WARM DIM

REV 8 PRIME QUIET CEILING DESIGN HIGH LUMEN RECESSED DOWNLIGHT



SPECIFIC	ATION						
PROJECT NA	ME		DATE	DATE			
CATALOG #			QUANTITY				
The product con	figurator function on	this page works only with the latest versi	ion of Chrome or Adobe Acrobat Reade	т.			
R8PR	MODEL	REV 8 PRIME RETROFIT					
	WATTAGE	185 185W	225 225W				
WDIM	CCT/CRI	WDIM 1900K-3000K					
	VOLTAGE	120 120V	277 277V				
	DIMMING	SPV Superior 0-10V dims to 1%, dims to dark	DMX DMX dims to 0.1% (XLR Sockets)	DMXR DMX dims to 0.1% (RJ45 Sockets)			
	BEAM ANGLE	45 45°	55 55°	WD¹ Wide (With diffuser)			
	FINISH*	BLK Black	WHT White				
	ACCESSORIES	DF ² Diffuser GR14 ⁴ Goof Ring 9.2" to 16"	SPD³ Surge Protector	GR12 ⁴ Goof Ring 9.2" to 14"			

♂ CLEAR FORM

¹ Please factor in change in lumen output with WD -20%

² Please factor in change in lumen output with Diffuser (-20% with WD; -12% with other degrees)

³ Surge protector for up to 10KV. Applicable for unstable mains or facilities using high power machineries

⁴ Includes new reflector

^{*} Finish indicates trim only, with standard matte silver reflector



TECHNICAL DETAILS

Electrical

- · 16,500 lm (185W)
- · 20,100 lm (225W)
- · Power Input: 120V or 277V
- · Operating Temperature: -13°F~102°F
- · Surge Protection: Built-in is 4KV
- · Power Factor Greater than 0.9

LED Features

- Warm Dim™ Tunable White 1900K ↔ 3000K
- · CRI 85+
- · Long lasting LED luminaire tested under TM21 lumen maintenance L70 @ 100,000 Hrs

Optics

- · Flow Forming Aluminum Reflector
- · Beam Angle: 45°, 55°, Wide (With diffuser)

Advanced Dimming

- Proprietary VX Driver $^{\text{\tiny{TM}}}$ is incorporated to all dimming options for video flicker-free lighting
- · Superior 0-10V: dims to 1%, dims to dark
- · DMX: High resolution dims to 0.1% (Supports ANSI E1.20 RDM protocol)

Retrofit Housing

· Aperture: Ø8.1" · Height: 8.6" · Weight: 16.13 lbs

- · Material: Forged Aluminum Heatsink
- · Non-IC Rated, insulation must be kept >1ft from housing
- · Oversize Trim: 9.13"
- · Opening of Mounting Frame: 8" to 9" Max
- · Maximum Ceiling Thickness: 1.5"
- $\boldsymbol{\cdot}$ Tool-less top access allows service from above and below
- · Light engine, optics, and driver(s) accessible from below ceilina
- · Goof Ring 14": Aluminum, standard white finish; O. D. 16"; other size and finish available, please inquire

Warranty

· 5-year limited warranty

Listing

- · ETL Damp Location Listed
- · FCC

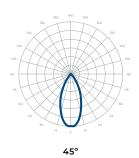
PERFORMANCE SUMMARY*

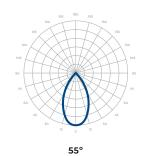
Warm Dim	1900K	◄				- 3000K
DMX CCT Signal (%)	7%	20%	40%	60%	80%	100%
0-10V CCT Voltage	0.7	2	4	6	8	10
185W	330lm	1,485lm	4,455lm	8,415lm	12,705lm	16,500lm
225W	400m	1,810lm	5,430lm	10,250lm	15,480lm	20,100lm

^{*}Beam Angle: 45° * Tolerance ±8%

PHOTOMETRICS

Below is a typical photometric representation of the Rev 8 Prime fixture. Please download IES files to ensure exact photometric value.







SPECIFICATION SHEET / RETROFIT - WARM DIM QUIET CEILING DESIGN REV 8 PRIME QUIET CEILING DESIGN HIGH LUMEN RECESSED DOWNLIGHT

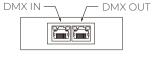


DMX REQUIREMENTS

The Rev 8 fixture with DMX is a single channel dmx unit that dims both intensity and color temperature between 1900K <-> 3000K. When placing an order, please indicate DMX address. (The DMX address will be listed on the back of the fixture). Do not connect more than 32 fixtures per DMX daisy chain.

The fixture can be connected with RJ45 or XLR sockets. DMX cables are not included; please refer to compatible DMX cabling list for more information. The final fixture on each daisy chain should be terminated by the use of a DMX terminator purchased from a 3rd party or from Meteor.

CONNECTION	RJ45 (CAT5e)	5-PIN XLR
Common	WHITE/BROWN(PIN7) & BROWN (PIN 8)	PIN 1
Signal -	ORANGE (PIN 2)	PIN 2
Signal +	WHITE/ORANGE (PIN 1)	PIN 3
Spare	-	PIN 4
Spare	-	PIN 5



RJ45 Sockets





XLR Sockets

COMPATIBLE DMX CABLING LIST

DMX uses a cable consisting of two twisted pairs plus a shield to carry data. The cable must be specifically impedance matched for the digital DMX signal, meaning that microphone cable or other non-rated cable must not be used to carry DMX. Network cable (Cat5, 5e or 6 cable) may be used to carry DMX in an installation; however special consideration must be given to shielding and termination. Under no circumstances should solid core cable like Cat5 be terminated into a screw down connector.

Meteor recommends the use of Belden 9729 or Belden 9841 for DMX installation. Belden 9729/9841 is a two pair cable, which allows for a spare pair for 'out and back' type terminations if needed.

REV 8 PRIME QUIET CEILING DESIGN HIGH LUMEN RECESSED DOWNLIGHT



DIMENSIONS

