REV FLEX 2

REVOLUTIONARY ADJUSTABLE **DOWNLIGHTS**

Housing

Aperture: Ø2.6" | Height: 3.8" | Weight: 1.06 lbs Maximum Ceiling Thickness: 1" | Ceiling Cutout: 2.8"

Material

Housing: High Pressure Die-Cast Aluminum Optics: Aluminum Reflector

Power Input

15W, 20W | 120V, 277V

Lumen Output

450 lm (15W), 620 lm (20W)

Dimming

DMX: High resolution dims to 0.1%

Color Quality CRI 85			Rated Life > 100,000 Hours (L70)		
Bezel Finish			Trim Finish		
Matte Black	Matte White	Matte Silver	Matte Matte Black White		

Color Temperature



ColorFlip™ Tunable White 2700K ↔ 5000K

Optics









Adjustability



0°-359°

Warranty

5 Year limited warranty

Listing









Quiet . Adjustable. Color Changing.

The new REV Flex series is an extension of Meteor's revolutionary downlights with an adjustable factor. Coming in a range of 2", 4" and 6" apertures. The REV Flex series feature 359° rotation, 30° tilt, and a variety of architectural illumination options.

All REV Flex configurations are Title 24 listed, and compatible with our proprietary high efficacy ColorFlip™ color changing technology Tunable White. Also features built-in Flicker-Free video recording with our $\mathsf{VX^{TM}}$ Driver.











SPECIFICATION SHEET / RETROFIT - TUNABLE WHITE



REV FLEX 2 REVOLUTIONARY ADJUSTABLE DOWNLIGHTS



SPECIFIC	ATION			
PROJECT NA	AME		DATE	
CATALOG #			QUAN	NTITY
The product cor	nfigurator function on	this page works only with the latest ver	rsion of Chrome or Adobe Acrob	pat Reader.
RF2R	MODEL	REV FLEX 2 RETROFIT		
	WATTAGE	15 15W	20 20W	
А	BEZEL TYPE	A Adjustable Bezel		
TNW	CCT/CRI	TNW 2700K-5000K		
	VOLTAGE	120 120V	277 277V	
	DIMMING	DMXP ¹ DMX dims to 0.1% (Phoenix Connector)	DMXR¹ DMX dims to 0.19 (RJ45 Sockets)	%
	TRIM TYPE	R Round SF ² Square Flangeless	S Square	RF ² Round Flangeless
	TRIM FINISH	BLK Matte Black	WHT Matte White	
	BEZEL FINISH	BLK Matte Black	WHT Matte White	SLV Matte Silver
	BEAM ANGLE	40 40°	55 55°	
	ACCESSORIES	HC³ Hex Cell Louver		

CLEAR FORM

¹ DMXP and DMXR options does not have below ceiling access

² Flangeless trims are always white in color

³ Please factor in change in lumen output of -25%

REV FLEX 2 REVOLUTIONARY ADJUSTABLE DOWNLIGHTS



TECHNICAL DETAILS

Electrical

- · 450 lm (15W), 620 lm (20W)
- · Power Input: Universal (120-277V)
- · Operating Temperature: 14°F~104°F

LED Features

- · ColorFlip™ Tunable White 2700K ↔ 5000K
- · CRI 85
- · Long lasting LED luminaire tested under TM21 lumen maintenance L70 @ 100,000 Hrs

Optics

- · Precision molded high transmittance clear PC lens
- · Beam Angle: 40°, 55°

Advanced Dimming

- Proprietary VX Driver $^{\text{TM}}$ is incorporated to all dimming options for video flicker-free lighting
- DMX: High resolution dims to 0.1% (Supports ANSI E1.20 RDM protocol)

Housing

- · Aperture: Ø2.6"
- · Height: 3.8"
- · Weight: 1.06 lbs
- · Ceiling Cutout: 2.8"
- · Maximum Ceiling Thickness: 1"
- · Material: High Pressure Die-Cast Aluminum, Aluminum Reflector
- · Non-IC Rated, insulation must be kept >0.5ft from housing.
- · Light engine, optics, and driver(s) accessible from below ceiling, except DMX

Warranty

· 5-year limited warranty

Listing

- · ETL
- · CE
- · FCC
- · JA8 Title 24 Compliant

PERFORMANCE SUMMARY*

ColorFlip™	2700K	3000K	3500K	4000K	4500K	5000K
DMX CCT Signal (%)	0%	20%	50%	70%	85%	100%
15W	350lm	430lm	450lm	450lm	420lm	390lm
20W	480lm	590lm	620lm	620lm	580lm	540lm

^{*}Beam Angle: 40° *Tolerance ±8%

Current Consumption		
WATTAGE / VOLT	120V	277V
15W	0.13A	0.06A
20W	0.17A	0.07A

SPECIFICATION SHEET / RETROFIT - TUNABLE WHITE

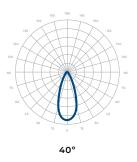
REV FLEX 2

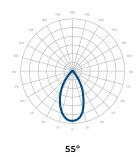
REVOLUTIONARY ADJUSTABLE DOWNLIGHTS



PHOTOMETRICS

Below is a typical photometric representation of the Rev Flex 2 fixture. Please download IES files to ensure exact photometric value.





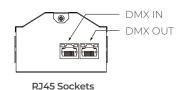
DMX REQUIREMENTS

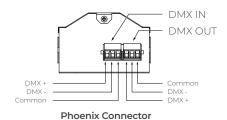
The Rev Flex 2 Tunable White fixture with DMX unit has two channels per fixture (I to control intensity, I to control color). When placing an order, please indicate DMX address. (The DMX address will be listed on the back of the fixture). Do not connect more than 32 fixtures per DMX daisy chain.

	DMX Address		
Fixture	Intensity Control (ex. X)	Color Control (ex. X+1)	
#1	1	2	
#2	3	4	
#3	5	6	

The fixture can be connected with RJ45 Socket or Phoenix Connector. DMX cables are not included; please refer to compatible DMX cabling list for more information. The final fixture on each daisy chain should be terminated by the use of a DMX terminator purchased from a 3rd party or from Meteor.

CONNECTION	RJ45 (CAT5e)
Common	WHITE/BROWN(PIN7) & BROWN (PIN 8)
Signal -	ORANGE (PIN 2)
Signal +	WHITE/ORANGE (PIN 1)
Spare	-
Spare	-





SPECIFICATION SHEET / RETROFIT - TUNABLE WHITE

REV FLEX 2 REVOLUTIONARY ADJUSTABLE DOWNLIGHTS



COMPATIBLE DMX CABLING LIST

DMX uses a cable consisting of two twisted pairs plus a shield to carry data. The cable must be specifically impedance matched for the digital DMX signal, meaning that microphone cable or other non-rated cable must not be used to carry DMX. Network cable (Cat5, 5e or 6 cable) may be used to carry DMX in an installation; however special consideration must be given to shielding and termination. Under no circumstances should solid core cable like Cat5 be terminated into a screw down connector.

Meteor recommends the use of Belden 9729 or Belden 9841 for DMX installation. Belden 9729/9841 is a shielded twisted pair cable, which allows for a spare pair for 'out and back' type terminations if needed.

TRIM TYPES









Round Trim

Round Flangeless Trim

Square Trim

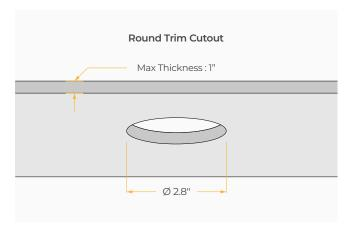
Square Flangeless Trim

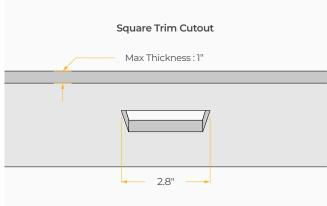


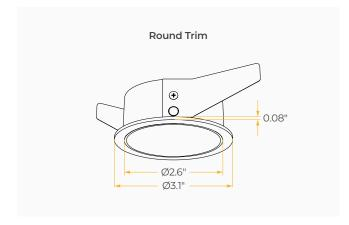
REV FLEX 2 REVOLUTIONARY ADJUSTABLE DOWNLIGHTS

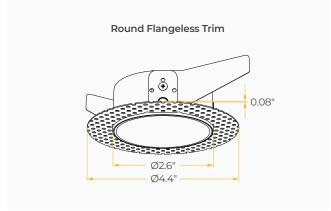


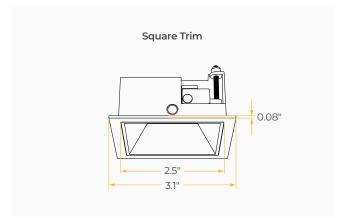
DIMENSIONS

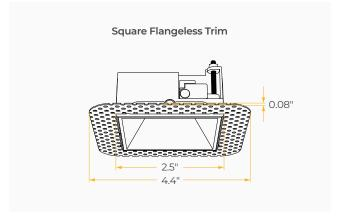














REV FLEX 2 REVOLUTIONARY ADJUSTABLE DOWNLIGHTS



DIMENSIONS

