REV FLEX

REVOLUTIONARY ADJUSTABLE DOWNLIGHTS

Housing

Aperture : Ø3.7" | Height : 5" | Weight : 2.46 lbs Maximum Ceiling Thickness : 1" | Ceiling Cutout : 4.1"

Material

Housing: High Pressure Die-Cast Aluminum Optics: Aluminum Reflector

Power Input

15W (W=5W, RGB=10W), 20W (W=10W, RGB=10W) 40W (W=17W, RGB=23W) | 120V, 277V

Lumen Output

635 lm (15W), 1,045 lm (20W), 1,890 lm (40W)

Dimming

DMX : High resolution dims to 0.1%

Color Quality CRI 85 Bezel Finish			Rated Life > 100,000 Hours (L70) Trim Finish	
Matte Black	Matte White	Matte Silver	Matte Matte Black White	

Color Temperature



Archi-Color™ W+RGB

3000K				
Optics			Adjustab	ility
				ب م
25°	40°	55°	0°-30° Tilt	0°-359° Rotation

Warranty

5 Year limited warranty







SPECIFICATION SHEET NEW CONSTRUCTION ARCHI-COLOR™ W+RGB

Quiet . Adjustable. Color Changing.

The new REV Flex series is an extension of Meteor's revolutionary downlights with an adjustable factor. Coming in a range of 2", 4" and 6" apertures. The REV Flex series feature 359° rotation, 30° tilt, and a variety of architectural illumination options.

All REV Flex configurations are Title 24 listed, and compatible with our proprietary high efficacy Archi-Color™ color changing technology Archi-Color™ W+RGB. Also features built-in Flicker-Free video recording with our VX™ Driver.





METEQR

meteor-lighting.com

SPECIFICATION SHEET / NEW CONSTRUCTION - ARCHI-COLOR™ W+RGB METEOR

REV FLEX 4 REVOLUTIONARY ADJUSTABLE DOWNLIGHTS



SPECIFICATION

PROJECT NAME	DATE
CATALOG #	QUANTITY

The product configurator function on this page works only with the latest version of Chrome or Adobe Acrobat Reader.

RF4N	MODEL	REV FLEX 4 WITH NEW CONSTRUCTION FRAME		
	WATTAGE	15 15W	20 20W	40 40W
	BEZEL TYPE	A Adjustable Bezel	F ¹ Fixed Cut-off Bezel	W ² Wallwash Bezel
308C	CCT/CRI	308C 3000K/CRI85+RGB		
	VOLTAGE	120 120V	277 277V	
	DIMMING	DMXP DMX dims to 0.1% (Phoenix Connector)	DMXR DMX dims to 0.1% (RJ45 Sockets)	
	TRIM TYPE	R Round SF ³ Square Flangeless	S Square	RF ³ Round Flangeless
	TRIM FINISH	BLK Matte Black	WHT Matte White	
	BEZEL FINISH	BLK Matte Black	WHT Matte White	SLV Matte Silver
	BEAM ANGLE	25 25°	40 40°	55 55°
	ACCESSORIES	HC ^{4,5} Hex Cell Louver		

C CLEAR FORM

¹ Fixed Cut-off Bezel is not compatible with 40W and HC options

² Wallwash bezel are always silver in color.

³ Flangeless trims are always white in color.

* Please factor in change in lumen output of -25%

⁵ Hex Cell Louver is not compatible with 40W option

SPECIFICATION SHEET / NEW CONSTRUCTION - ARCHI-COLOR™ W+RGB METEOR

REV FLEX 4 REVOLUTIONARY ADJUSTABLE DOWNLIGHTS

TECHNICAL DETAILS

Electrical

- · 635 lm (15W), 1,045 lm (20W), 1,890 lm (40W)
- Power Input: 120V or 277V
- Operating Temperature: 14°F~104°F

LED Features

- Color Temperature: 3000K + Archi-Color™ W+RGB
- CRI 85
- Long lasting LED luminaire tested under TM21 lumen maintenance L70 @ 100,000 Hrs

Optics

- Precision molded high transmittance clear PC lens
- Beam Angle: 25°, 40°, 55°

Advanced Dimming

- Proprietary VX Driver™ is incorporated to all dimming options for video flicker-free lighting
- DMX : High resolution dims to 0.1% (Supports ANSI E1.20 RDM protocol)

Housing

- Aperture : Ø3.7"
- Height:5"
- Weight : 2.46 lbs
- Ceiling Cutout : 4.1"
- Maximum Ceiling Thickness : 1"
- Material: High Pressure Die-Cast Aluminum, Glass, Aluminum Reflector
- \cdot Non-IC Rated, insulation must be kept >0.5ft from housing
- Light engine, optics, and driver(s) accessible from below ceiling

*Note: C-Channel / Mounting Channels / T-Bar Hangers are purchased from a third party

Warranty

 \cdot 5-year limited warranty

Listing

- \cdot ETL
- CE
- \cdot FCC
- · JA8 Title 24 Compliant

PERFORMANCE SUMMARY*

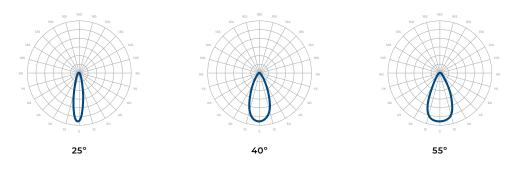
Standard				
CCT/WATTAGE	R	G	В	W
	3.3W	3.3W	3.3W	5W
15W	40lm	240lm	25lm	330lm
2014	3.3W	3.3W	3.3W	10W
20W	45lm	250lm	30lm	720lm
(0))	7.5W	7.5W	7.5W	17W
40W	90lm	520lm	55lm	1,225lm

Current Consumption		
120V	277V	
0.13A	0.06A	
0.17A	0.07A	
0.33A	0.14A	
	120V 0.13A 0.17A	

*Beam Angle: 40° * Tolerance ±8%

PHOTOMETRICS

Below is a typical photometric representation of the Rev Flex 4 fixture. Please download IES files to ensure exact photometric value.



meteor-lighting.com 1860 S Carlos Ave, Ontario, California 91761 E: tech@meteor-lighting.com T: 213-255-2060 Meteor Lighting reserves the right to make changes to this product for design and development improvements at any time without prior notice, and such modification shall be effective immediately. ©Meteor Illumination Technologies, Inc.



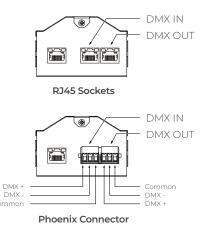
DMX REQUIREMENTS

The Rev Flex 4 Archi-Color™ W+RGB fixture with DMX is a **four channel dmx** unit. When placing an order, please indicate DMX address. (The DMX address will be listed on the back of the fixture). Do not connect more than 32 fixtures per DMX daisy chain.

	DMX Address				
Fixture	Red Control (ex. X)	Green Control (ex. X+1)	Blue Control (ex. X+2)	White Control (ex. X+3)	
#1	1	2	3	4	
#2	5	6	7	8	
#3	9	10	11	12	

The fixture can be connected with RJ45 Socket or Phoenix Connector. DMX cables **are not** included; please refer to compatible DMX cabling list for more information. The final fixture on each daisy chain should be terminated by the use of a DMX terminator purchased from a 3rd party or from Meteor.

CONNECTION	RJ45 (CAT5e)
Common	WHITE/BROWN(PIN7) & BROWN (PIN 8)
Signal -	ORANGE (PIN 2)
Signal +	WHITE/ORANGE (PIN 1)
Spare	-
Spare	-



COMPATIBLE DMX CABLING LIST

DMX uses a cable consisting of two twisted pairs plus a shield to carry data. The cable must be specifically impedance matched for the digital DMX signal, meaning that microphone cable or other non-rated cable **must not be used to carry DMX**. Network cable (Cat5, 5e or 6 cable) may be used to carry DMX in an installation; however special consideration must be given to shielding and termination. Under no circumstances should solid core cable like Cat5 be terminated into a screw down connector.

Meteor recommends the use of Belden 9729 or Belden 9841 for DMX installation. Belden 9729/9841 is a shielded twisted pair cable, which allows for a spare pair for 'out and back' type terminations if needed.

TRIM TYPES



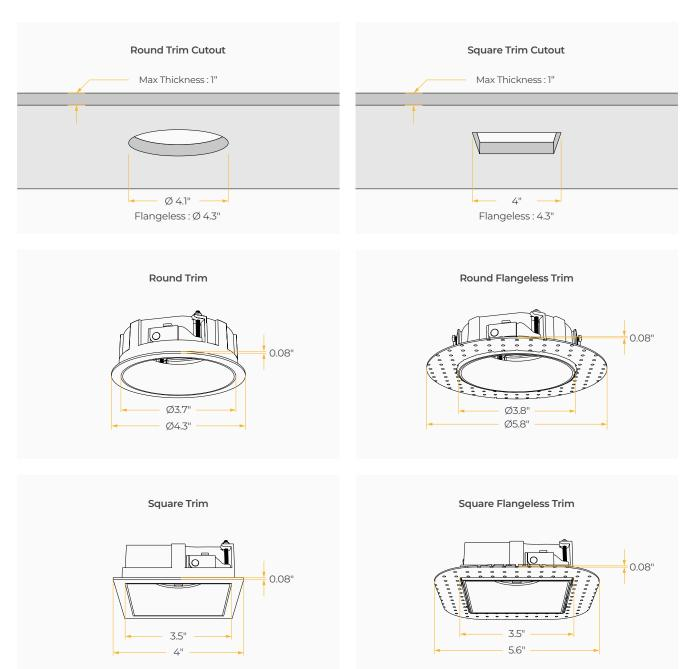
meteor-lighting.com 1860 S Carlos Ave, Ontario, California 91761 E: tech@meteor-lighting.com T: 213-255-2060 Meteor Lighting reserves the right to make changes to this product for design and development improvements at any time without prior notice, and such modification shall be effective immediately. @Meteor Illumination Technologies. Inc.

SPECIFICATION SHEET / NEW CONSTRUCTION - ARCHI-COLOR™ W+RGB METE⊆R

REV FLEX 4 REVOLUTIONARY ADJUSTABLE DOWNLIGHTS



DIMENSIONS

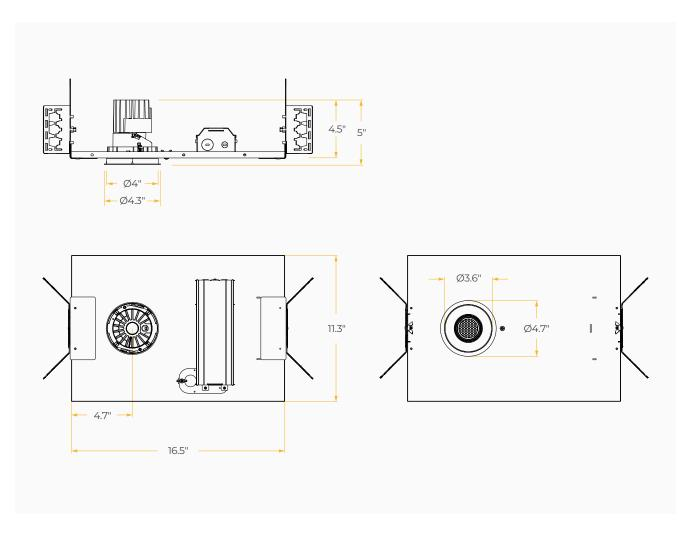


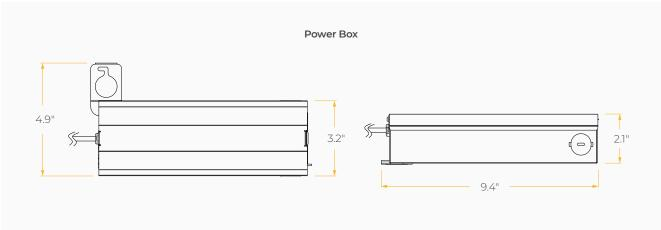
SPECIFICATION SHEET / NEW CONSTRUCTION - ARCHI-COLOR™ W+RGB METESR

REV FLEX 4 REVOLUTIONARY ADJUSTABLE DOWNLIGHTS



DIMENSIONS





meteor-lighting.com 1860 S Carlos Ave, Ontario, California 91761 E: tech@meteor-lighting.com T: 213-255-2060 Meteor Lighting reserves the right to make changes to this product for design and development improvements at any time without prior notice, and such modification shall be effective immediately. ©Meteor Illumination Technologies, Inc.