

AESTHETIC 10" CYLINDER WITH VARIOUS COLOR TRIM OPTIONS

Housing

Diameter: Ø9.4" | Height: 18.6" | Weight: 25 lbs

Housing: High Pressure Die-Cast Aluminum, Tempered Glass

Reflector: Flow Forming Aluminum

Power Input

45W, 80W, 100W | 120-277V

Lumen Output

3,815 lm (45W), 6,650 lm (80W), 8,155 lm (100W)

Dimming

Superior 0-10V: dims to 1% (2 channel) 1 channel control dimming. 1 channel control CCT DMX: high resolution dims to 0.1% (2 channel) (Supports ANSI E1.20 RDM protocol)

Color Quality	Rated Life
CRI 85+	> 100,000 Hours (L70)

Finish		Trim Fin	ish			
Black	White	White	Sliver	Gold	Copper	Black

Color Temperature



ColorFlip™ Tunable White 2700K ←→ 6500K

Optics





Mounting







Stem Mount

Adjustable Cable

Warranty

5 Year limited warranty

Listing







High Lumen Package & Personalization Options

An aesthetic 10-inch aperture cylinder with a sleek exterior and a low-profile design. Perfect fit for installations at 15 to 30 ft. mounting heights. With its five color trim options, you can effortlessly match the luminaire to your project and surroundings.

The Zeta 10 offers advanced glare control and delivers an impressive 8,155 lumens, making it a preferred choice for high-profile projects.









ZETA 10 AESTHETIC 10" CYLINDER WITH VARIOUS COLOR TRIM OPTIONS



SPECIFIC	CATION			
PROJECT N	AME		DATE	
CATALOG #			QUANTITY	
The product cor	nfigurator function on	n this page works only with the latest vers	ion of Chrome or Adobe Acrobat Reade	r.
ZS10	MODEL	ZETA 10		
	WATTAGE	45 45W	80 80W	100 100W
TNW	CCT/CRI	TNW 2700K-6500K		
UNV	VOLTAGE	UNV 120-277V		
	DIMMING	SPV Superior 0-10V dims to 1%	DMX DMX dims to 0.1% (XLR Sockets)	DMXR DMX dims to 0.1% (RJ45 Sockets)
	BEAM ANGLE	45 45°	55 55°	
	FINISH	BLK Black	WHT White	
	TRIM FINISH	Copper Color Trim White Color Trim	2 Gold Color Trim 5 Black Color Trim	3 Silver Color Trim
	MOUNTING	ST2 Stem 2ft SAD10 Sloped Adjustable Cable 10ft	ST4 Stem 4ft WLM ¹ Wall Mount	AD10 Adjustable Cable 10ft
	ACCESSORIES	SPD ² Surge Protector FCS Field Cut Stem Adapter Kit	EMP Remote Emergency Pack	CT ³ Conduit Mount

C CLEAR FORM

¹ Specifying wall mount with DMX does not feature XLR or RJ45 sockets; connections are hard-wired using three DMX wires

² Surge protector for up to 10KV. Applicable for unstable mains or facilities using high power machineries

³ CT only compatible with ST and AD mounting types



ZETA 10 AESTHETIC 10" CYLINDER WITH VARIOUS COLOR TRIM OPTIONS



TECHNICAL DETAILS

Electrical

- · 3,815 lm (45W), 6,650 lm (80W), 8,155 lm (100W)
- · Power Input: 120-277V
- · Operating Temperature: -13°F~112°F
- · Surge Protection: Built-in is 4KV
- · Emergency Pack with Mounting Plate: Philips Bodine BSL20B2UEK55C1I1
- Power Factor Greater than 0.9

LED Features

- ColorFlip™ Tunable White 2700K ↔ 6500K
- · CRI 85+
- \cdot Long lasting LED luminaire tested under TM21 lumen maintenance L70 @ 100,000 Hrs
- · Lumen Maintenance > 0.90 at 60,000 hours

Optics

- · Precision molded high transmittance clear PC lens
- · Beam Angle: 45°, 55°

Advanced Dimming

- Proprietary VX Driver $^{\text{TM}}$ is incorporated to all dimming options for video flicker-free lighting
- Superior 0-10V: Dims to 1%
- $\cdot\,$ DMX : High resolution dims to 0.1% (Supports ANSI E1.20 RDM protocol)

Housing

· Diameter: Ø9.4" · Height: 18.6" · Weight: 25 lbs

· Material: High Pressure Die-Cast Aluminum, Tempered Glass

Mounting

- · Stem Mount 2ft or 4ft
- · Adjustable Cable 10ft
- · Sloped Adjustable Cable 10ft
- · Wall Mount

Warranty

· 5-year limited warranty

Listing

- · ETL Damp Location Listed
- · CE
- · FCC

PERFORMANCE SUMMARY*

ColorFlip™	2700K	3000K	3500K	4000K	4500K	5000K	5700K	6500K
DMX CCT Signal (%)	0%	10%	25%	45%	60%	70%	85%	100%
0-10V CCT Voltage	0	1	2.5	4.5	6	7	8.5	10
45W	3,260lm	3,440lm	3,630lm	3,780lm	3,815lm	3,750lm	3,715lm	3,685lm
80W	5,685lm	6,005lm	6,330lm	6,600lm	6,650lm	6,540lm	6,480lm	6,430lm
100W	6,970lm	7,360lm	7,760lm	8,090lm	8,155lm	8,015lm	7,945lm	7,880lm
CRI	85	86	87	88	88	87	86	85

^{*}Lumen Multiplier 40° 60° baseline 0.92

Current Consumption			
WATTAGE / VOLT	120V	277V	
45W	0.37A	0.16A	
80W	0.66A	0.28A	
100W	0.83A	0.36A	

Emergency Pack Lumen Output Table		
ССТ	6500K	
LUMEN	2,000lm	

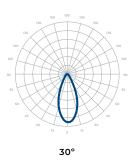


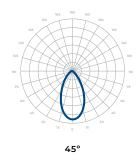
ZETA 10 AESTHETIC 10" CYLINDER WITH VARIOUS COLOR TRIM OPTIONS



PHOTOMETRICS

Below is a typical photometric representation of the Zeta 10 fixture. Please download IES files to ensure exact photometric value.





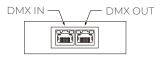
DMX REQUIREMENTS

The Zeta 10 Tunable White fixture with DMX unit has **two channels** per fixture (1 to control intensity, 1 to control color). When placing an order, please indicate DMX address. (The DMX address will be listed on the back of the fixture). Do not connect more than 32 fixtures per DMX daisy chain.

DMX Address				
Fixture	Intensity Control (ex. X)	Color Control (ex. X+1)		
#1	1	2		
#2	3	4		
#3	5	6		

The fixture can be connected with RJ45 or XLR sockets. DMX cables are not included; please refer to compatible DMX cabling list for more information. The final fixture on each daisy chain should be terminated by the use of a DMX terminator purchased from a 3rd party or from Meteor.

CONNECTION	RJ45 (CAT5e)	5-PIN XLR
Common	WHITE/BROWN(PIN7) & BROWN (PIN 8)	PIN 1
Signal -	ORANGE (PIN 2)	PIN 2
Signal +	WHITE/ORANGE (PIN 1)	PIN 3
Spare	-	PIN 4
Spare	-	PIN 5



RJ45 Sockets





XLR Sockets



ZETA 10 AESTHETIC 10" CYLINDER WITH VARIOUS COLOR TRIM OPTIONS



COMPATIBLE DMX CABLING LIST

DMX uses a cable consisting of two twisted pairs plus a shield to carry data. The cable must be specifically impedance matched for the digital DMX signal, meaning that microphone cable or other non-rated cable must not be used to carry DMX. Network cable (Cat5, 5e or 6 cable) may be used to carry DMX in an installation; however special consideration must be given to shielding and termination. Under no circumstances should solid core cable like Cat5 be terminated into a screw down connector.

Meteor recommends the use of Belden 9729 or Belden 9841 for DMX installation. Belden 9729/9841 is a two pair cable, which allows for a spare pair for 'out and back' type terminations if needed.

TRIM FINISH







Silver Trim







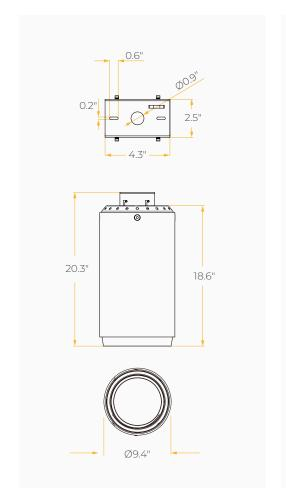
Black Trim

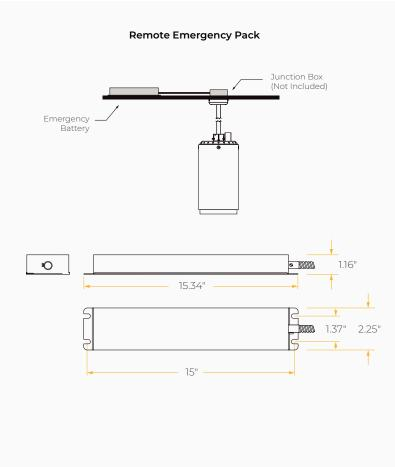


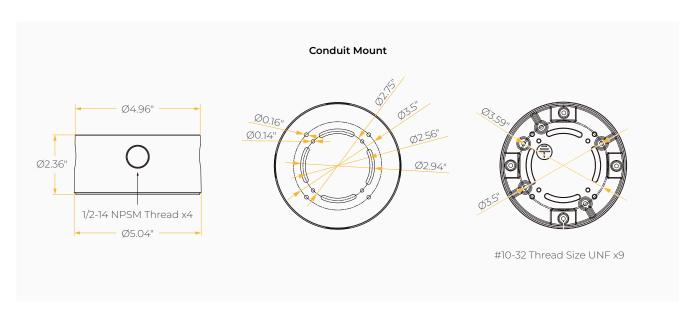
ZETA 10 AESTHETIC 10" CYLINDER WITH VARIOUS COLOR TRIM OPTIONS



DIMENSIONS









ZETA 10 AESTHETIC 10" CYLINDER WITH VARIOUS COLOR TRIM OPTIONS



MOUNTING OPTIONS

*Junction box not included

