

AESTHETIC 10" CYLINDER WITH VARIOUS COLOR TRIM OPTIONS

Housing

Diameter: Ø9.4" | Height: 18.6" | Weight: 25 lbs

Housing: High Pressure Die-Cast Aluminum, Tempered Glass

Reflector: Flow Forming Aluminum

Power Input

45W, 80W, 100W | 120-277V

Lumen Output

3,300 lm (45W), 5,700 lm (80W), 7,000 lm (100W)

Dimming

Superior 0-10V: Dims to 1%

DMX: High resolution dims to 0.1% (Supports ANSI E1.20 RDM protocol)

Color Quality Rated Life CRI 85 > 100,000 Hours (L70) **Finish** Trim Finish Black White White Copper Black

Color Temperature



Optics



Mounting



Warranty

5 Year limited warranty

Listing







High Lumen Package & Personalization Options

An aesthetic 10-inch aperture cylinder with a sleek exterior and a low-profile design. Perfect fit for installations at 15 to 30 ft. mounting heights. With its five color trim options, you can effortlessly match the luminaire to your project and surroundings.

The Zeta 10 offers advanced glare control and delivers an impressive 7,000 lumens, making it a preferred choice for high-profile projects.







SPECIFICATION SHEET / WARM DIM



ZETA 10 AESTHETIC 10" CYLINDER WITH VARIOUS COLOR TRIM OPTIONS



SPECIFIC	ATION				
PROJECT NA	AME		DATE		
CATALOG #			QUANTITY		
The product cor	nfigurator function or	this page works only with the latest vers	sion of Chrome or Adobe Acrobat Reade.	r.	
ZS10	MODEL	ZETA 10			
	WATTAGE	45 45W	80 80W	100 100W	
WDIM	CCT/CRI	WDIM 1900K-3000K			
UNV	VOLTAGE	UNV 120-277V			
	DIMMING	SPV Superior 0-10V dims to 1%	DMX DMX dims to 0.1% (XLR Sockets)	DMXR DMX dims to 0.1% (RJ45 Sockets)	
	BEAM ANGLE	45 45°	55 55°		
	FINISH	BLK Black	WHT White		
	TRIM FINISH	1 Copper Color Trim 4 White Color Trim	Cold Color Trim Black Color Trim	3 Silver Color Trim	
	MOUNTING	ST2 Stem 2ft SAD10 Sloped Adjustable Cable 10ft	ST4 Stem 4ft WLM¹ Wall Mount	AD10 Adjustable Cable 10ft	
	ACCESSORIES	SPD ² Surge Protector FCS Field Cut Stem Adapter Kit	EMP Remote Emergency Pack	CT ³ Conduit Mount	

C CLEAR FORM

Specifying wall mount with DMX does not feature XLR or RJ45 sockets; connections are hard-wired using three DMX wires

² Surge protector for up to 10KV. Applicable for unstable mains or facilities using high power machineries

³ CT only compatible with ST and AD mounting types

ZETA 10 AESTHETIC 10" CYLINDER WITH VARIOUS COLOR TRIM OPTIONS



TECHNICAL DETAILS

Electrical

- · 3,300 lm (45W), 5,700 lm (80W), 7,000 lm (100W)
- · Power Input: 120-277V
- · Operating Temperature: -13°F~112°F
- · Surge Protection: Built-in is 4KV

LED Features

- · ColorFlip™ Warm Dim 1900K ↔ 3000K
- · Long lasting LED luminaire tested under TM21 lumen maintenance L70 @ 100,000 Hrs

Optics

- · Precision molded high transmittance clear PC lens
- · Beam Angle: 45°, 55°

Advanced Dimming

- Proprietary VX Driver™ is incorporated to all dimming options for video flicker-free lighting
- Superior 0-10V: Dims to 1%
- · DMX: High resolution dims to 0.1% (Supports ANSI E1.20 RDM protocol)

Housing

· Diameter: Ø9.4" · Height: 18.6" · Weight: 25 lbs

· Material: High Pressure Die-Cast Aluminum, Tempered Glass

Mounting

- · Stem Mount 2ft or 4ft (Swivel Canopy Included)
- · Adjustable Cable 10ft
- · Sloped Adjustable Cable 10ft
- · Wall Mount

Warranty

· 5-year limited warranty

Listing

- · ETL Damp Location Listed
- · CE
- · FCC

PERFORMANCE SUMMARY*

Warm Dim	1900K -				,	3000K
DMX CCT Signal (%)	7%	20%	40%	60%	80%	100%
0-10V CCT Voltage	0.7	2	4	6	8	10
45W	65lm	300lm	890lm	1,685lm	2,540lm	3,300lm
80W	115lm	515lm	1,540lm	2,910lm	4,390lm	5,700lm
100W	140lm	630lm	1,890lm	3,570lm	5,390lm	7,000lm

^{*}Tolerance±8%

Current Consumption					
WATTAGE / VOLT	120V	277V			
45W	0.42A	0.18A			
80W	0.74A	0.32A			
100W	0.92A	0.40A			

SPECIFICATION SHEET / WARM DIM

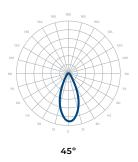


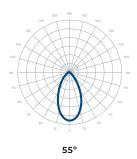
ZETA 10 AESTHETIC 10" CYLINDER WITH VARIOUS COLOR TRIM OPTIONS



PHOTOMETRICS

Below is a typical photometric representation of the Zeta 10 fixture. Please download IES files to ensure exact photometric value.



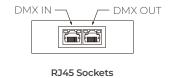


DMX REQUIREMENTS

The Zeta 10 fixture with DMX is a single channel dmx unit that dims both intensity and color temperature between 1900K <-> 3000K. When placing an order, please indicate DMX address. (The DMX address will be listed on the back of the fixture). Do not connect more than 32 fixtures per DMX daisy chain.

The fixture can be connected with RJ45 or XLR sockets. DMX cables are not included; please refer to compatible DMX cabling list for more information. The final fixture on each daisy chain should be terminated by the use of a DMX terminator purchased from a 3rd party or from Meteor.

CONNECTION	RJ45 (CAT5e)	5-PIN XLR
Common	WHITE/BROWN(PIN7) & BROWN (PIN 8)	PIN 1
Signal -	ORANGE (PIN 2)	PIN 2
Signal +	WHITE/ORANGE (PIN 1)	PIN 3
Spare	-	PIN 4
Spare	-	PIN 5







XLR Sockets

COMPATIBLE DMX CABLING LIST

DMX uses a cable consisting of two twisted pairs plus a shield to carry data. The cable must be specifically impedance matched for the digital DMX signal, meaning that microphone cable or other non-rated cable must not be used to carry DMX. Network cable (Cat5, 5e or 6 cable) may be used to carry DMX in an installation; however special consideration must be given to shielding and termination. Under no circumstances should solid core cable like Cat5 be terminated into a screw down connector.

Meteor recommends the use of Belden 9729 or Belden 9841 for DMX installation. Belden 9729/9841 is a two pair cable, which allows for a spare pair for 'out and back' type terminations if needed.

SPECIFICATION SHEET / WARM DIM



ZETA 10 AESTHETIC 10" CYLINDER WITH VARIOUS COLOR TRIM OPTIONS



TRIM FINISH



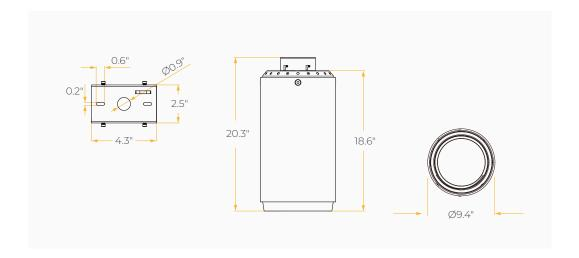








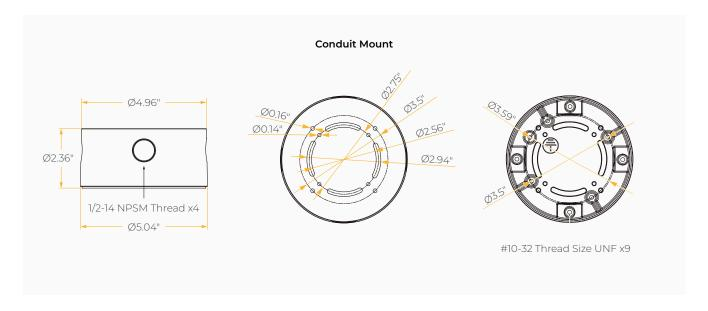
DIMENSIONS



ZETA 10 AESTHETIC 10" CYLINDER WITH VARIOUS COLOR TRIM OPTIONS



DIMENSIONS



MOUNTING OPTIONS

*Junction box not included

